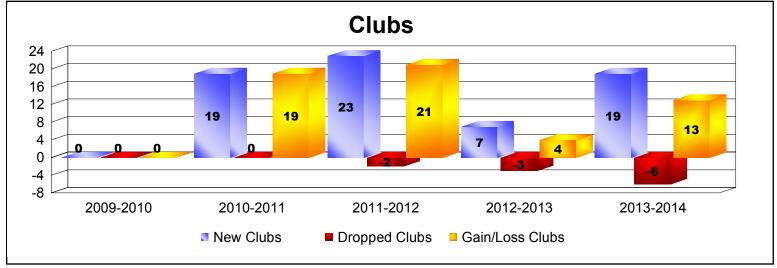
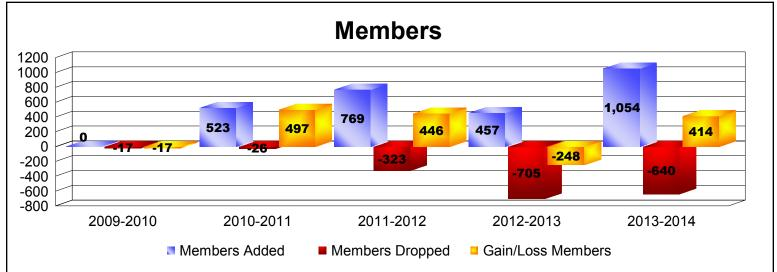
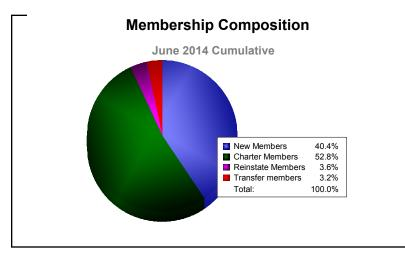
District 387

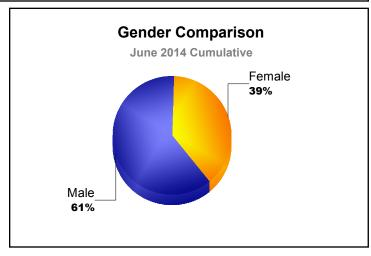
As of June 2014 Cumulative

Year	New Clubs	Dropped Clubs	Gain/ Loss Clubs	New Members	Charter Members	Reinstate Members	Transfer Members	Total Member Added	Total Members Dropped	Gain/ Loss Members
2009-2010	0	0	0	0	0	0	0	0	-17	-17
2010-2011	19	0	19	50	473	0	0	523	-26	497
2011-2012	23	-2	21	161	566	38	4	769	-323	446
2012-2013	7	-3	4	265	174	14	4	457	-705	-248
2013-2014	19	-6	13	426	556	38	34	1054	-640	414
Average	14	-2	11	180	354	18	8	561	-342	218









MBR0065 Page 1 of 1 9/2/2014 12:31:50PM